

Coastal Valleys Emergency Medical Services (EMS) Agency Ambulance Patient Offload Time (APOT) Weekly Report Sunday, 2023-04-09 through Saturday, 2023-04-15

Lucinda Hammond, MSPH

Report generated 2023-08-22 11:10:09

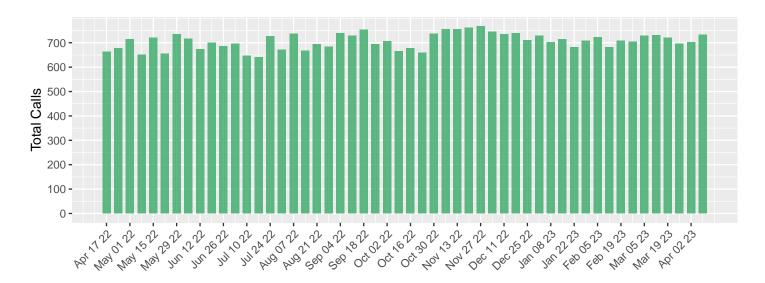
Data Metrics, Analyses, and Notes

- Total call volume was **733** calls.
- The overall 90th percentile APOT was **19** minutes, which is a(n) **1-minute increase** from the previous week. *filter(year(incident date) == 2023) %>%

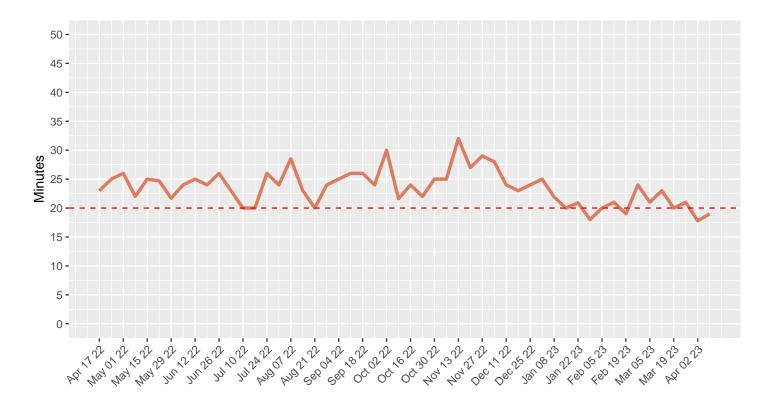
	824 824 844 844 844 844 845 850 850 850 850 840 841 60 30 30 30 30 30 30 30 30 30 30 30 30 30												
	Api	Mai	Mar	Mar	Mai	Mar	Eep.	Eep	Eep	Feb	1911	1911	
Kaiser Permanente	14	14	16	15	16	16	17	14	15	19	18	16	
Sutter Santa Rosa Regional Hospital	21	21	32	23	32	34	37	28	40	30	28	27	
Santa Rosa Memorial Hospital	22	21	21	24	25	19	25	19	19	20	16	19	
Healdsburg District Hospital	8	8	8	22	8	5	9	9	5	7	8	9	
Petaluma Valley Hospital	10	10	13	14	22	16	11	9	10	12	15	11	
Sonoma Valley Hospital	7	11	8	12	10	7	9	15	8	8	13	8	

^{*}Note: 90th Pctl. APOT Times that are 20 minutes or higher appear bolded and in red.

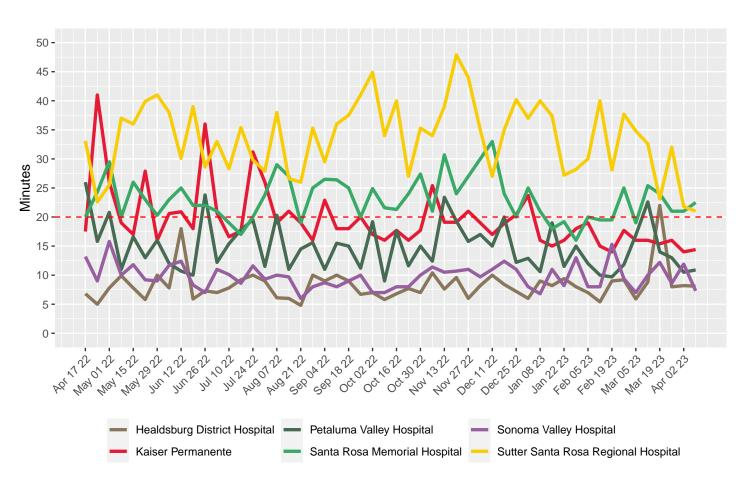
Sonoma County 911 Transport Volume by Epidemiological Week (Rolling 52-Weeks)



Sonoma County 90th Percentile APOT by Epidemiological Week (Rolling 52-Weeks)

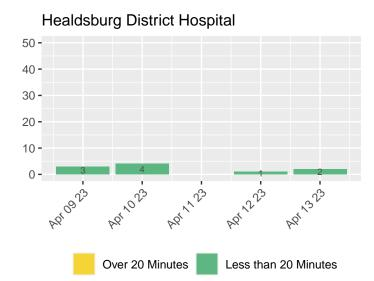


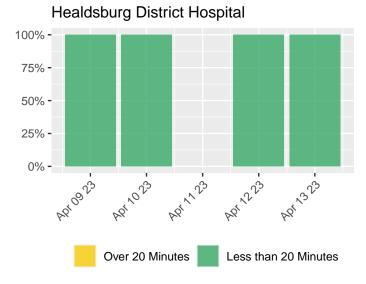
Sonoma County 90th Percentile APOT by Epidemiological Week and Hospital (Rolling 52-Weeks)

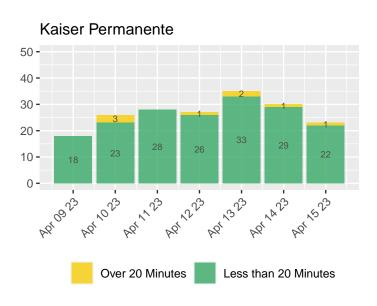


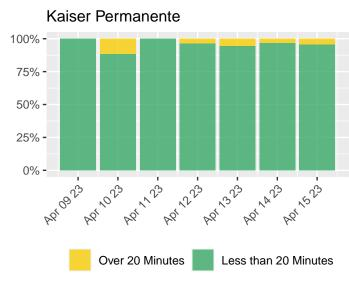
Counts - Reporting Week

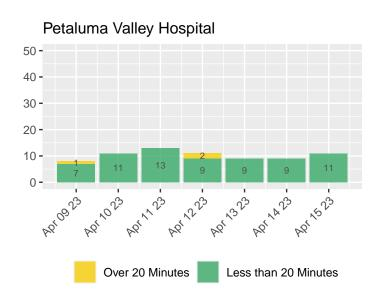
Percentages - Reporting Week

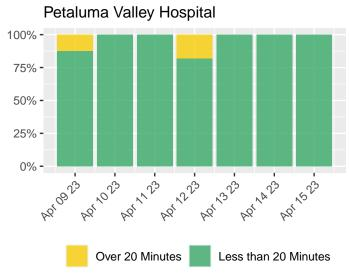








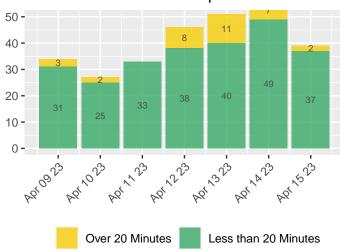




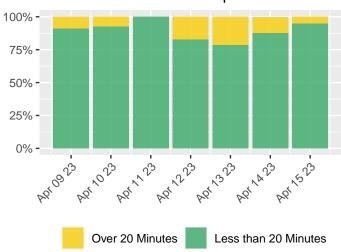
Counts - Reporting Week

Percentages - Reporting Week

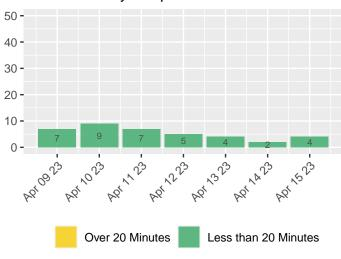




Santa Rosa Memorial Hospital



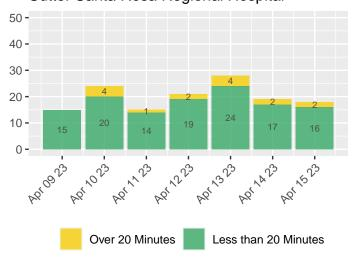
Sonoma Valley Hospital



Sonoma Valley Hospital



Sutter Santa Rosa Regional Hospital



Sutter Santa Rosa Regional Hospital

