Coastal Valleys Regional EMS Medical Response System

Multi-Casualty Incident Management Plan

An operational plan for the management of multi-victim, and mass casualty events occurring in the Coastal Valleys EMS Region.

TABLE OF CONTENTS

ADMINISTRATION SECTION	
Plan Objectives	3
Competency Levels	3
Authority	3
Standards and Guidance	4
Roles and Responsibilities	4
OPERATIONS SECTION	
Alerts	
Activation - Special Considerations	
Activation Levels	
DOCUMENTS/TOOLS	
ICS Org Chart – MCI Operations	
Job Action Sheets	
Air Operations Branch Director	15
Delayed Treatment Area Manager	16
Ground Ambulance Coordinator	17
Immediate Treatment Area Manager	18
Medical Branch Director	19
Medical Communications Coordinator	20
Medical Group Supervisor	21
Medical Supply Coordinator	22
Minor Treatment Area Manager	23
Morgue Manager	24
Patient Transportation Unit Leader/ Group Supervisor	25
Treatment Dispatch Manager	26
Treatment Unit Leader	27
Triage Personnel	28
Triage Unit Leader	29
MCI Coordinating Facility	30
Patient Distribution_	31
MCI Hospital Capacity & Destination Forms	32
MCI Patient Tracking Form	35
DOCUMENTATION - ICS FORMS	36
Transportation Worksheet	37

ADMINISTRATION SECTION

Plan Objectives

The Multi-Casualty Incident Management Plan (Plan) is designed to provide guidance to assist emergency response personnel in ensuring adequate and coordinated efforts to minimize loss of life, disabling injuries, and human suffering by providing effective emergency medical assistance.

The primary mission of the Plan is to provide assistance to the largest number of persons through coordinated incident management principles. Based on the scope and nature of an incident, austere medical care principles may be implemented to serve the greater needs of the masses. In such cases, the provision of on-scene medical care shall be limited with a greater focus placed on the rapid transport or relocation of the ill or injured.

The Plan provides management strategies for events of various magnitudes rather than a single event occurring within the Region. As such, various parts of the plan will have different audiences, training levels, and awareness competencies.

Competency Levels

In order to effectively utilize this Plan, users should possess the following competencies.

- Working knowledge of the National Incident Management System (NIMS).
- Working knowledge of the California Standardized Emergency Management System (SEMS).
- Working knowledge of the Incident Command System (Level 100 minimum).
- Hazardous Materials Awareness
- Simple Triage and Rapid Treatment/Transport (START)
- Working knowledge of FIRESCOPE, Field Operations Guide (FOG).
- Working knowledge of the individual Counties' Fire Mutual Aid Plans.
- Working knowledge of Coastal Valleys EMS Prehospital Care Policy.

In addition, the following competencies are recommended (all users).

- Incident Command System 200, 300, and 400
- Hazardous Materials First Responder Operations

Authority

The California Health and Safety Code, Division 2.5, Chapter 4 – Local Administration, provides the authorities for the development and implementation of this Plan by the Coastal Valleys Emergency Medical Services Agency. (Sections 1797.204, 1797.250, 1797.103, and 1797.252)

Standards and Guidance

This Plan meets the standards of the following by reference or incorporation:

- National Incident Management System (NIMS)
- Standardized Emergency Management System (SEMS)
- Incident Command System (ICS)
- Simple Triage and Rapid Transport (START)
- FIRESCOPE FOG 420-1 (July 2007 edition)
- California Master Mutual Aid Agreement
- Emergency Mutual Aid Agreement (EMAC)
- Government Code, State of California
- California Emergency Services Act
- Local County Fire Service and Rescue Mutual Aid Plan

Roles and Responsibilities

The response and mitigation of multiple patient events require the participation of public and private resources through coordinated efforts.

Successful management of multiple patient events requires the coordination of these resources for the mitigation and management of such incidents. No matter the size of an event, all disasters are locally managed with support from external resources. These include, but are not limited to:

Fire Service and Law Enforcement Organizations

These organizations are responsible for the response, management, and mitigation of incidents that occur within their jurisdiction. A fire or law enforcement officer shall normally serve as the Incident Commander or participant in a Unified or Area Command when applicable.

The Incident Commander holds the ultimate authority for all decisions made related to the incident. Some exceptions may apply as related to County, State, or Federal authority based the nature of the incident. Examples may include events involving terrorism, biological agents, natural disaster, federally regulated facilities and transportation, etc.

Under normal circumstances, emergency medical services related actions are accomplished though established plans and procedures and may be delegated to others by the local Incident Commander. In cases where specific or additional emergency medical services actions may be beneficial for the mitigation of the event, external partners are responsible to provide counsel to the Incident Command staff. The Incident Commander is responsible to consider all counsel and make informed decisions.

The California Highway Patrol maintains authority for the freeway systems, varied levels of dignitary protection, and other public protection activities.

The individual County Sheriffs hold the responsibility for search and rescue operations, coroner services, and disaster management in addition to standard law enforcement duties. The Sheriff's Office also provides support in the form of surveillance, command platforms, personnel and equipment transportation, etc.

Coastal Valleys Emergency Medical Services Agency

The EMS Agency is responsible to plan, implement, and evaluate emergency medical services in the Coastal Valleys EMS Region; including ensuring that appropriate roles may be filled based on the nature and magnitude an event. These may include, but are not limited to:

- Agency Liaison Provides counsel to Command staff, at various levels, to ensure all
 public and private prehospital care services are functioning appropriately and are
 responsive to the needs of the event. The EMS Agency may make policy amendments,
 clinical care modifications, or modify agreements, within its authority, to ensure the
 mitigation of the actual or potential danger to the health and welfare of the public.
- Serve as an Agent of the County Health Officer As a partner to the individual County Health Departments within the region; the EMS Agency may serve at the will of the County Health Officer. This includes, but is not limited to, authorization to take any and all actions to prevent or mitigate a potential or actual public health emergency including coordination with other County services.
- Fill ICS Positions in the Field Agency personnel may (as qualified) fill various
 Incident Command System positions as appropriate. Commonly held field positions may
 include Medical Group/Division/Branch Supervisor, Transportation Supervisor, Technical
 Specialist, etc. Such roles may also include serving as the Medical Health Operational
 Area Coordinator (MHOAC).
- County Emergency Operations Center/ Health Department Emergency Operations
 Center Coordination In events of a large or complex nature, the EMS Agency may
 assist with the coordination of patient destinations, ambulance resources, hospital
 availability, medical mutual aid, etc. though the County Emergency Operations Center or
 Health Department Emergency Operations Center in coordination with the Office of
 Emergency Services, Fire Mutual Aid Coordinator, Law Mutual Aid Coordinator, Region
 Il Medical Health Operational Area, etc.

MCI Coordination Facility

An MCI Coordination facility will be designated for each county within the EMS region (see below). That facility may be an EMS Base Hospital or EMS Communications Center. Roles and functions of the MCI Coordination facility are specified in the Plan.

- Sonoma County REDCOM
- Mendocino County CalFire Howard Forest ECC
- Napa County Queen of the Valley Hospital

County Resources

In addition to the EMS Agency, the following County departments/organizations play a key role in the management of multiple patient events.

- Mendocino, Napa & Sonoma County Communications
- Mendocino, Napa & Sonoma County Office of Emergency Services
- Mendocino, Napa & Sonoma County Mental Health
- Mendocino, Napa & Sonoma County Health System
- Mendocino, Napa & Sonoma County Parks and Recreation
- Mendocino, Napa & Sonoma County Environmental Health

Public / Private Service Providers and Community Based Organizations

A wide variety of public and private service providers and community based organizations support the EMS System by providing resources critical to the management of multiple patient incidents. These include, but are not limited to:

- Ambulance Service Providers In addition to providing daily 911 EMS System response, the Ambulance Service Providers are also responsible for responding to multipatient events and providing associated treatment and transport.
- Non-Ambulance Medical Transport Services Provide non-emergency assistance to the EMS System when an event is beyond the resources provided by the Ambulance Service Providers. Non-ambulance transport providers offer patient care and transportation system for patients not requiring ambulance level services within the Region, e.g. paratransit vans, wheelchair vans, buses.
- General Acute Care Hospitals Responsible for providing emergency medical care to the victims of illness and/or injury.
- Community Clinics Responsible for providing clinical care at the community level. May
 be used by the EMS System when general acute care hospitals are overwhelmed due to
 large events or extraordinary numbers of patients in need of clinical care exist.
- American Red Cross Provides support services for responders and victims.
- Amateur Radio Emergency Service/Radio Amateur Communications Emergency System (ARES/RACES) – Provides additional communications services to support operations during large scale incidents.

OPERATIONS SECTION

ALERTS

Provides notification of any potential or actual event that may impact the daily operations of the EMS System

Description

- An Alert may be requested by any emergency service responder but must be authorized by the IC or County designated Office of Emergency Services.
- Provides an early notification to prepare the EMS System for larger than expected numbers of patients.
- Alerts may be elevated to an Activation or cancelled once the incident has been appropriately evaluated.

Examples of Alerts

- Several significant incidents exist (either by size or nature).
- Intelligence information exists that indicates the potential for an event that may cause a large number of ill or injured.
- Natural occurrences such as fire, flood, earthquake, etc.
- Complete or partial failure of EMS system critical infrastructure (hospital compromise, communications system, etc.).
- Potential or actual public health emergency.
- Facility evacuation (skilled nursing, hospitals, schools, high rise, etc.).
- Federal Aviation Administration Alerts (large aircraft).

Fire/EMS Communications Actions

- Support individual event needs and fill requests as received.
- EMS Provider Agencies, EMS Agency Duty Officer, and Law/Fire Command notified.
- EMS Communications Centers ascertain 911 ambulance system levels and take appropriate actions to ensure ambulance availability by (1) contacting ambulance providers with Alert information, and (2) determining ability to up-staff additional ambulances.
- EMS Agency Duty Officer monitors incident and system events to ensure maintenance of normal EMS system operations.
- Normal ambulance operations may be modified; e.g. off-duty times altered and interfacility transports may be suspended.
- No resources dispatched other than those specifically requested by the IC (unless a
 preplan exists ie: FAA Alert II "aircraft approaching the airport is in major difficulty" or FAA
 Alert III "aircraft involved in an accident on or near the airport")

EMS System Actions

- Ambulance services may be queried total available units for system or event response.
- The EMS Agency Duty Officer may initiate actions to ensure the integrity of the EMS System, as appropriate
- MCI Coordinating Facility may request hospitals to complete bed availability query.
- The Office of Emergency Services may be notified.
- The County Health Officer may be notified.
- Region II Disaster Medical/Health Coordinator may be notified.

ACTIVATION Special Considerations

Activation of the MCI Plan may be made by any EMS Communications Center, first responder agency, ambulance provider or the EMS Agency upon determination of need based on incident specific information. Such determination may be made prior to on-scene arrival if the responding agency has reasonable information indicating that the incident will require MCI based operations.

Each agency and system participant has specific responsibilities during an MCI response. Depending on the nature, size, and complexity of the event, certain activities may be modified from normal daily operating procedures.

Policy / Operation Modification

 Suspension or modification of policy made be made by the EMS Agency to facilitate incident management (e.g., allowing BLS units to be used for 9-1-1 response, suspension of nonemergency patient transfers)

Use of Alternate Transportation Resources

 Non-Ambulance Medical Transport Services may be used to support large scale multi-victim incidents by providing transportation for patients not requiring ambulance transportation. (e.g. busses, paratransit vehicles)

Patient Care Documentation

 Documentation requirements are modified, e.g. Triage Tags are used and followed by an approved Patient Care Report for each patient. (Note: EMS Field Notes are acceptable but must be followed up with full PCR within 12 hrs); Multi-Patient Triage Tracking Form is used; ICS 214 and other appropriate ICS forms are completed; appropriate position check lists are utilized.

Patient destination

- "First Wave" patient distribution matrix is used to determine appropriate initial patient destination.
- "Second Wave" and subsequent patient destinations are managed with hospital capacity information provided by the MCI Coordinating Facility.
- START categorization is the primary factor in determining appropriate patient destination.
 Trauma Triage Criteria for destination decision may be considered but it is secondary to START Triage categorization.
- Destinations for specialty patients, e.g. burns, pediatric, may be considered provided it does not consume transport resources that may be needed for overall scene management.
- MCI Coordinating Facility may direct patient destination in larger events, e.g. Level 3 or 4 incident.
- Limited use of casualty collection points/field treatment sites may be implemented for larger incidents, e.g. Level 3 or 4 incidents.

Scene Management

- Ambulances shall respond to a designated location until otherwise assigned
- All persons charged with an ICS position shall wear the appropriate vest.
- Formal treatment areas are identified by priority- IMMEDIATE- DELAYED- MINOR MOURGUE

ACTIVATION LEVELS

Tactical and Operational Focus

As the number of patients increase, the focus shifts from individual incident management to system sustainability and performance. Activation Levels are based on factors such as the type, size, location, number of incidents and are used to denote overall system impact.

Determination of Activation Levels occur at the Operational Area or EMS system level and are intended as a means of advising system participants of the overall status of the EMS/medical response system. Such determinations are made by system management (e.g. Communications Center, EMS Duty Officer) and not generally made by field personnel.

Level 1 (MCI Initial Response)

- Single event. Generally handled with local resources.
- It is not necessary to make modifications to the daily 911-EMS System to support the incident.

Level 2 (MCI Reinforced Response)

- Simultaneous multiple level 1 events or large scale single event possibly necessitating minor modifications to the daily 911-EMS System to support the incident. This may include transporting patients to facilities not within normal daily operations such as out-of area hospitals, amending dispatch criteria, etc. (example - stop non-emergent patient transfers, allow BLS units to be used for 9-1-1 response)
- May require limited mutual aid assistance.

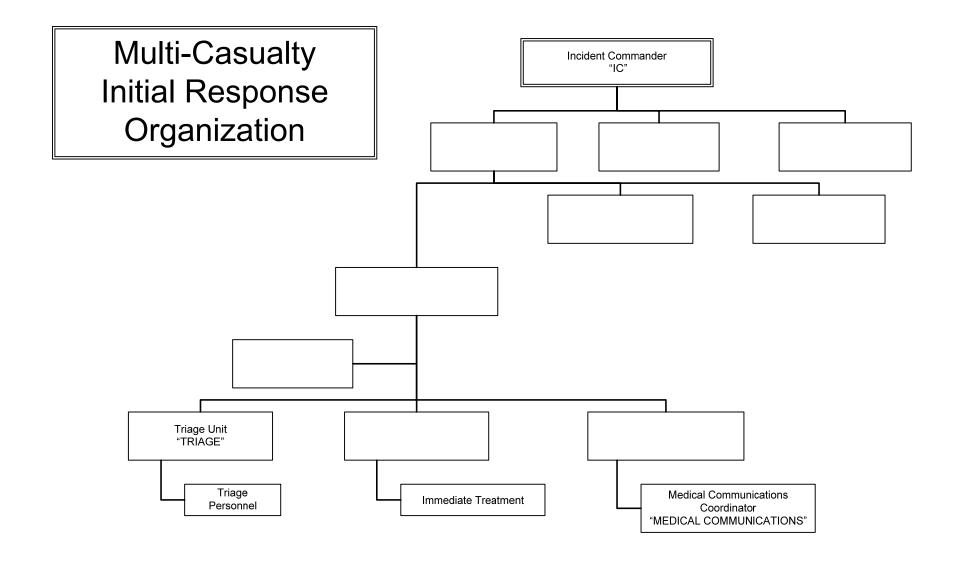
Level 3 (MCI Multi-Group Response)

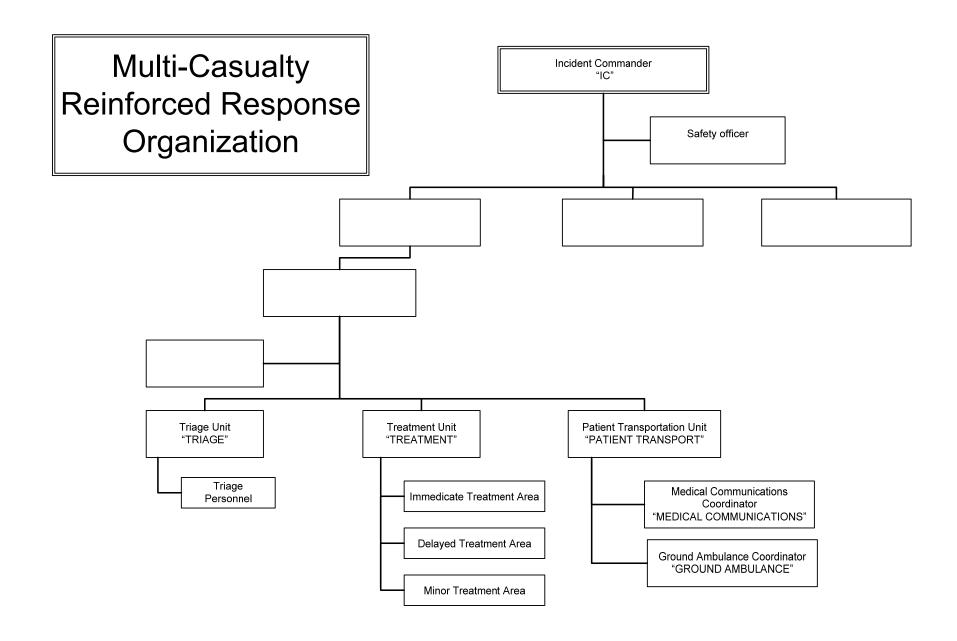
- Simultaneous multiple Level 2 events or extraordinarily large single event overwhelming all local resources.
- It is necessary to make modifications to the daily 911-EMS System to support the incident and stability of the System including the use of mutual aid resources.
- May require out-of county/regional mutual aid resources.

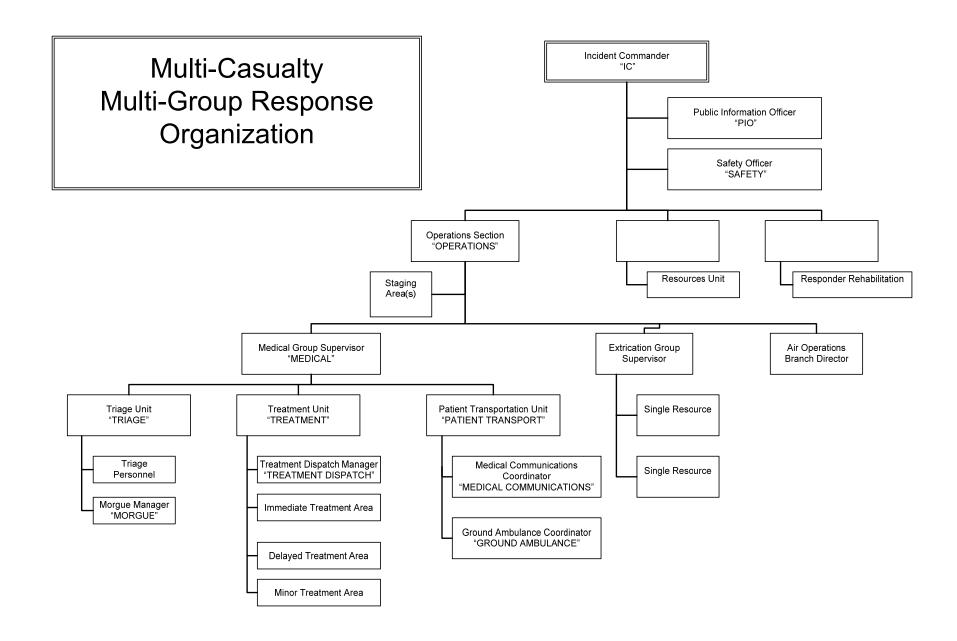
Level 4 (MCI Multi – Branch Response)

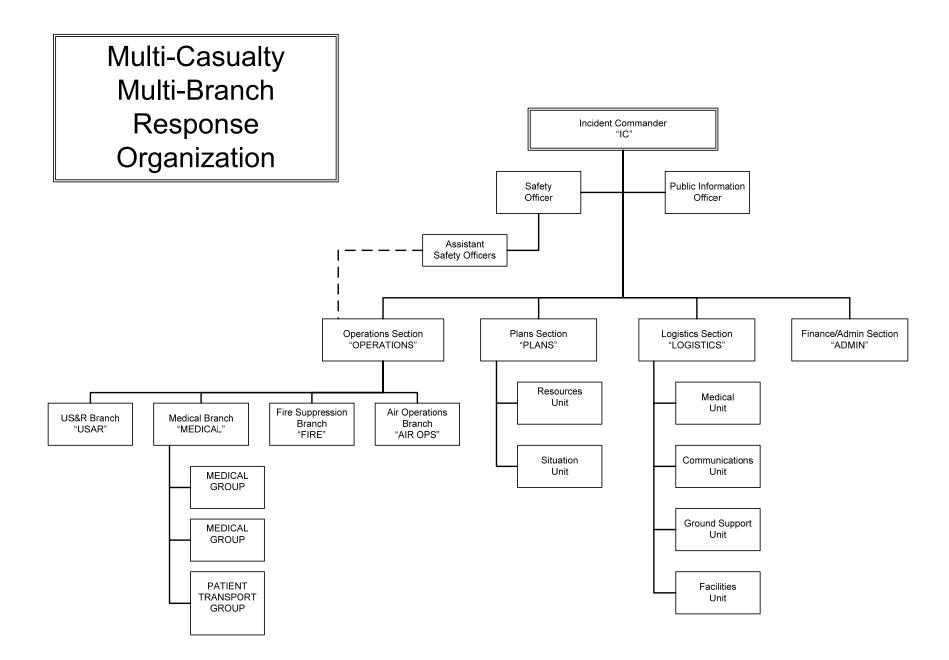
- Catastrophic event producing excessive numbers of patients that overwhelm local and mutual aid resources
- Requires modifications to the daily 911-EMS System support the incident and stability of the System including significant use of mutual aid resources from state and federal partners.

DOCUMENTS/TOOLS SECTION









AIR OPERATIONS BRANCH DIRECTOR

Position Check List

Description

Reports to the Operations Section Chief and is responsible for implementing and coordinating fixed and/or rotor wing aircraft operating on the incident.

<u>Position Specific Responsibilities</u> (Note: the responsibilities below are intended to focus on typical responsibilities during multi-casualty incidents and <u>ARE NOT</u> inclusive of all the responsibilities as set forth in FIRESCOPE. See FIRESCOPE for complete position checklist.)

Unit Identifier: <u>"Air Ops"</u>		
	Obtain situation briefing from the Operations Section Chief	
	Don position identification vest	
	Organize preliminary air operations	
	Request declaration (or cancellation) of restricted air space	
	Perform operational planning for air operations	
	Determine coordination procedures for use by air organizations with group branches,	
	divisions, groups	
	Coordinate with appropriate Operations Section personnel	
	Supervise all air operations associated with the incident	
	Evaluate Helibase locations	
	Establish procedures for emergency reassignment of aircraft	
	Report to Operations Section Chief on air operations activities	
	Report special incidents/accidents	
	Arrange for an accident investigation team when warranted	
	Maintain Unit/Activity Log (ICS Form 214)	
	Secure operations when advised	
П	Forward reports and records to Operations Section Chief	

DELAYED TREATMENT AREA MANAGER

Position Check List

DescriptionReports to the Treatment Unit Leader and is responsible for treatment and re-triage of patients assigned to Delayed Treatment Area.

Obtain situation briefing from the Treatment Unit Leader
Don position identification vest
Coordinate location of Delayed Treatment Area with Treatment Unit Leader
Request or establish Medical Teams as necessary.
Make requests for supplies and personnel through Treatment Unit Leader
Assign treatment personnel to patients received in the Delayed Treatment Area.
Ensure appropriate treatment of patients in the Delayed Treatment Area.
Assure that patients are prioritized for transportation.
Coordinate transportation of patients with Treatment Dispatch Manager.
Notify Treatment Dispatch Manager of patient readiness and priority for transportation.
Assure that appropriate patient information is recorded.
Maintain Unit/Activity Log (ICS Form 214)
Secure operations when advised
Forward reports and records to Treatment Unit Leader

GROUND AMBULANCE COORDINATOR

Position Check List

Description

Reports to the Patient Transportation Unit Leader/Group Supervisor, manages the Ambulance Staging Area(s), and dispatches ambulances as requested.

Unit Id	lentifier: "GROUND AMBULANCE"
	Obtain situation briefing from Patient Transportation Unit Leader/Group Supervisor
	Don position identification vest
	Appoint and brief staff, including aides, as necessary
	Establish appropriate staging area for ambulances. Consider:
	 Safety and accessibility
	 Traffic control must be monitored and directed
	 Area and resource location identifiers must be visible
	Establish appropriate routes of travel for ambulances for incident operations.
	Establish and maintain communications with the Air Operations Branch Director
	regarding Air Ambulance Transportation assignments.
	Establish and maintain communications with the Medical Communications Coordinator
	and Treatment Dispatch Manager.
	Provide ambulances upon request from the Medical Communications Coordinator.
	Assure that necessary equipment is available in the ambulance for patient needs during
	transportation
	Establish contact with ambulance providers at the scene.
	Request additional transportation resources as appropriate.
	 Consider equipment/time limitations
	Provide an inventory of medical supplies available at ambulance staging area for use at
	the scene.
	 Anticipate and advise on changing resource requirements
	Maintain records as required and Unit/Activity Log (ICS Form 214)
	KEEP RECORD OF RESOURCE MOVEMENT – staffing/equipment
	 Establish check-in/check-out function
	Maintain log of your activities and other pertinent information acquired
	When ordered, secure activities and release personnel under your supervision
	Demobilize resources in accordance with Demobilization Plan
	Forward all reports to Patient Transportation Unit Leader/Group Supervisor

IMMEDIATE TREATMENT MANAGER

Position Check List

Description

Reports to the Treatment Unit Leader and is responsible for treatment and re-triage of patients assigned to Immediate Treatment Area.

Obtain situation briefing from the Treatment Unit Leader
Don position identification vest
Coordinate location of Immediate Treatment Area with Treatment Unit Leader
Request or establish Medical Teams as necessary.
Make requests for supplies and personnel through Treatment Unit Leader
Assign treatment personnel to patients received in the Immediate Treatment Area.
Ensure appropriate treatment of patients in the Immediate Treatment Area.
Assure the patients are prioritized for transportation.
Coordinate transportation of patients with Treatment Dispatch Manager.
Notify Treatment Dispatch Manager of patient readiness and priority for transportation.
Assure that appropriate patient information is recorded.
Maintain Unit/Activity Log (ICS Form 214)
Secure operations when advised
Forward reports and records to Treatment Unit Leader

MEDICAL BRANCH DIRECTOR

Position Check List

Description

Responsible for the implementation of the Incident Action Plan within the Medical Branch. The Branch Director reports to the Operations Section Chief and supervises the Medical Group(s) and the Patient Transportation function (Unit or Group). Patient Transportation may be upgraded from a Unit to a Group based on the size and complexity of the incident.

Position Specific Responsibilities

Unit Identifier: "MEDICAL BRANCH"

Obtain situation briefing from Operations Section Chief
Don position identification vest
Appoint and brief staff, as needed
Review group assignments for effectiveness of current operations and modify as
needed.
Provide input to Operations Section Chief for the Incident Action Plan.
Supervise Branch activities and confer with Safety Officer to assure safety of all
personnel using effective risk analysis and management techniques.
Report to Operations Section Chief on Branch activities.
Forward reports and records to Operations Section Chief
Maintain Unit/Activity Log (ICS Form 214).

MEDICAL COMMUNICATIONS COORDINATOR

Position Check List

Description

Reports to the Patient Transportation Unit Leader/Group Supervisor, and maintains communications with the MCI Coordinating facility to maintain status of available hospital beds to assure proper patient transportation. Assures proper patient transportation and destination.

Unit Ia	lentifier	"MEDICAL COMMUNICATIONS" or "MED COMM"
	Obtair	briefing from Patient Transportation Unit Leader/Group Supervisor
	Don p	osition identification vest
	Establ	ish communications with the hospital system.
	Deterr	nine and maintain current status of hospital/medical facility availability and
	capab	ility.
	Coord	inate with Patient Transportation Unit Leader/Group Supervisor on current status
	of hos	pitals/medical facilities available and capacity
	Receiv	ve basic patient information and condition from Treatment Dispatch Manager.
	Assure	e recording of patient information including:
	0	Triage tag number
	0	Triage category
	0	Destination
	0	Type of injuries
	0	Mode of transport (Unit/Vehicle ID)
	0	Time departed scene
	Coord	inate patient destination via MCI Coordinating facility.
	Provid	e receiving facilities with incident information if necessary, including any
	decon	tamination procedures.
	Comm	unicate patient transportation needs to Ground Ambulance Coordinator based
	upon r	equests from Treatment Dispatch Manager.
	Comm	unicate patient air ambulance transportation needs to the Air Operations Branch
	Direct	or based on requests from the treatment area managers or Treatment Dispatch
	Manag	ger.
	Mainta	in appropriate records and Unit/Activity Log (ICS Form 214)
	Comp	ete all required transportation log forms.
	Turn iı	all documentation to Patient Transportation Unit Leader/Group Supervisor

MEDICAL GROUP SUPERVISOR

Position Check List

Description

Reports to the Operations Section Chief or the Medical Branch Director if established. Supervises the Triage Unit leader, Treatment Unit leader, and Medical Supply Coordinator. Also supervises the Patient Transportation Unit Leader if Medical Branch director is not initiated. Establishes command and controls the activities within a Medical Group

Position Specific Responsibilities

Unit Identifier: "MEDICAL GROUP" or "MEDICAL GROUP 1, MEDICAL GROUP 2, etc." if Medical Branch Director is established

Obtain situation briefing from Operations Chief or Medical Branch Director if established
Don position identification vest
Participate in Medical Branch/Operations Section planning activities.
Establish Medical Group with assigned personnel, request additional personnel and
resources sufficient to handle the magnitude of the incident.
Designate Unit Leaders and Treatment Area locations as appropriate.
Ensure that Triage and Patient Transportation have radio communication
Coordinate location of medical supply, treatment, and morgue areas with Unit Leaders
Isolate Morgue and Minor Treatment Area from Immediate and Delayed Treatment
Areas.
Request law enforcement/coroner involvement as needed.
Ensure that all work areas are out of hazardous areas
Determine amount and types of additional medical resources and supplies needed to
handle the magnitude of the incident (medical caches, backboards, litters, and cots).
Anticipate needs for additional supplies, equipment and personnel
Ensure activation or notification of hospitals and EMS/health agencies.
Direct and/or supervise on-scene personnel from agencies such as Coroner's Office,
Red Cross, law enforcement, ambulance companies, county health agencies, and
hospital volunteers.
Request proper security, traffic control, and access for the Medical Group work areas.
Direct medically trained personnel to the appropriate Unit Leader.
Maintain Unit/Activity Log (ICS Form 214).
Demobilize group as directed by Operations Chief of Medical Branch Director
Maintain record of activities and forward all Medical Group records and reports to the
Medical Branch Director or Operations Section Chief

MEDICAL SUPPLY COORDINATOR

Position Check List

Description

Reports to the Medical Group Supervisor and acquires and maintains control of appropriate medical equipment and supplies from Units assigned to the Medical Group.

Position Specific Responsibilities

Section Chief or Supply Unit Leader.

it Id	entifier: "MEDICAL SUPPLY" or "MEDICAL SUPPLY 1, MEDICAL SUPPLY 2, etc."
	Obtain situation briefing from Medical Group Supervisor
	Don position identification vest
	Acquire, distribute and maintain status of medical equipment and supplies within the
	Medical Group. *
	Make requests for needed medical equipment and supplies through Medical Group
	Supervisor *
	Coordinate with Treatment Unit Leader(s) for equipment and supplies needed in
	Treatment Areas
	Request additional medical supplies. *
	Distribute medical supplies to Treatment and Triage Units.
	Maintain log of all received, requested, on-hand, and distributed equipment and supplies
	Maintain Unit/Activity Log (ICS Form 214)
	Turn in all documentation to Medical Group Supervisor
* If	the Logistics section is established, this position would coordinate with the Logistics

MINOR TREATMENT AREA MANAGER

Position Check List

Description

Reports to the Treatment Unit Leader and is responsible for treatment and re-triage of patients assigned to Minor Treatment Area.

	Obtain situation briefing from the Treatment Unit Leader
	Don position identification vest
	Coordinate location of Minor Treatment Area with Treatment Unit Leader
	Request or establish Medical Teams as necessary.
	Make requests for supplies and personnel through Treatment Unit Leader
	Assign treatment personnel to patients received in the Minor Treatment Area.
	Ensure appropriate treatment of patients in the Minor Treatment Area.
	Assure the patients are prioritized for transportation.
	Coordinate transportation of patients with Treatment Dispatch Manager.
	Notify Treatment Dispatch Manager of patient readiness and priority for transportation.
	Assure that appropriate patient information is recorded.
	Maintain records of numbers of patients treated and other activities
	Maintain Unit/Activity Log (ICS Form 214)
	Secure operations when advised
П	Forward reports and records to Treatment Unit Leader

MORGUE MANAGER

Position Check List

Description

Reports to the Triage Unit Leader and assumes responsibility for the Morgue Area functions until properly relieved.

Unit Identifier: "MORGUE" or "MORGUE 1, MORGUE 2, etc."		
	Obtain Situation briefing from Medical Group Supervisor, Triage Unit Leader, and	
	Treatment Unit Leader	
	Don position identification vest	
	Assess resource/supply needs and order as needed.	
	Appoint staff and assistants, as needed	
	Secure body tags	
	Coordinate all Morgue Area activities.	
	Keep area off limits to all but authorized personnel.	
	Coordinate with law enforcement and assist the Coroner or Medical Examiner	
	representative.	
	Allow no one to remove a body, body part, or any personal effects from the scene	
	without the authorization of the Coroner or Deputy Coroner	
	 Move bodies only when necessary 	
	 Do not move bodies or personal effects without identifying the original location 	
	(photos, grid drawings, etc.)	
	If necessary to move bodies, designate morgue area	
	Maintain security of all personal belongings and keep with body	
	Keep identity of deceased persons confidential.	
	Maintain appropriate records.	
	Secure operations when advised	
	Forward reports and records to Medical Group Supervisor/Medical Branch Director via	
	Triage Unit Leader if Coroner or Deputy Coroner not present at scene (Operations Chief	
	will forward reports to Coroner)	

PATIENT TRANSPORTATION UNIT LEADER / GROUP SUPERVISOR

Position Check List

Description

Reports to the Medical Group Supervisor and supervises the Medical Communications Coordinator, and the Ground Ambulance Coordinator. Responsible for the coordination of patient transportation and maintenance of records relating to the patient's identification, condition, and destination. The Patient Transportation function may be initially established as a Unit and upgraded to a Group based on incident size or complexity.

Unit Id	lentifier: "PATIENT TRANSPORTATION"
	Obtain situation briefing from Medical Group Supervisor or Medical Branch Director.
	Don position identification vest
	Appoint and brief staff, as needed:
	Medical Communications Coordinator
	o Ground Ambulance Coordinator
	o Litter bearers
	Insure the establishment of communications with hospital(s).
	Designate Ambulance Staging Area(s).
	Establish and identify ambulance-loading areas
	Direct the off-incident transportation of patients as determined by the Medical
	Communications Coordinator.
	Develop ambulance ingress and egress traffic pattern and coordinate with Law
	Enforcement Group Supervisor
	Assure that patient information and destination are recorded.
	Establish communications with Ambulance Coordinator.
	Request additional ambulances as required.
	Notify Ambulance Coordinator of ambulance requests.
	Coordinate the establishment of the Air Ambulance Helispots with the Medical Branch
	Director and Air Operations Branch Director.
	Maintain written records of patients, ambulance units, and receiving facilities
	Provide patient information for transmission to the receiving facilities
	Evaluate and request necessary resources, as needed
	Maintain Unit/Activity Log (ICS Form 214)
	Secure operations when advised
	Forward records and reports to Medical Group Supervisor or Medical Branch Director

TREATMENT DISPATCH MANAGER

Position Check List

Description

Reports to the Treatment Unit Leader and is responsible for coordinating with the Patient Transportation Unit Leader (or Group Supervisor if established), the transportation of patients out of the Treatment Areas.

Position Specific Responsibilities

Unit Identifier: "TREATMENT DISPATCH" or TREATMENT DISPATCH 1, TREATMENT DISPATCH 2, etc."

Obtain situation briefing from Treatment Unit Leader
Don position identification vest
Establish communications with the Immediate, Delayed, and Minor Treatment
Managers.
Establish communications with the Patient Transportation Unit Leader.
Assess situation
Verify that patients are prioritized for transportation.
Advise Medical Communications Coordinator of patient readiness and priority for
transport.
Coordinate transportation of patients with Medical Communications Coordinator.
Assure that appropriate patient tracking information is recorded.
Coordinate ambulance loading with the Treatment Managers and ambulance personnel.
Forward records and reports to Patient Transportation Unit Leader
Maintain Unit/Activity Log (ICS Form 214)

TREATMENT UNIT LEADER

Position Check List

Description

Reports to the Medical Group Supervisor and supervises Treatment Area Managers and the Treatment Dispatch Manager. Assumes responsibility for treatment, preparation for transport, and directs movement of patients to loading location(s).

Unit Id	lentifier: "TREATMENT" or "TREATMENT 1, TREATMENT 2, etc."
	Obtain situation briefing fro Medical Group Supervisor
	Don position identification vest
	Develop organization sufficient to handle assignment.
	Appoint and brief staff, as needed
	Assign medical care personnel to Treatment Areas
	Direct and supervise Treatment Dispatch, Immediate, Delayed, and Minor Treatment
	Areas
	Prioritize care of patients consistent with resources
	Ensure proper medical care procedures are followed
	Coordinate movement of patients from Triage Area to Treatment Areas with Triage Unit
	Leader.
	Request sufficient medical caches and supplies as necessary.
	Establish communications and coordination with Patient Transportation Unit Leader.
	Ensure continual triage of patients throughout Treatment Areas.
	Direct movement of patients to ambulance loading area(s).
	Expedite movement of patients for evacuation
	Give periodic status reports to Medical Group Supervisor.
	Maintain Unit/Activity Log (ICS Form 214)
	Maintain Records of numbers of patients treated and other activities
	Secure operations when advised
	Forward reports and records to Medical Group Supervisor

TRIAGE PERSONNEL

Position Check List

Description

Reports to the Triage Unit Leader. Triage patients and assign them to appropriate treatment areas.

Obtain situation briefing from Triage Unit Leader
Don position identification vest
Report to designated on-scene triage location.
Secure adequate supplies of triage tags
Assess situation
Triage and tag injured patients. Classify patients while noting injuries and vital signs in
taken.
Direct movement of patients to proper Treatment Areas.
Provide appropriate medical treatment to patients prior to movement as incident
conditions dictate.
Forward reports and records to Triage Unit Leader.

TRIAGE UNIT LEADER

Position Check List

Description

Reports to the Medical Group Supervisor and supervises Triage Personnel/Litter Bearers and the Morgue Manager. Assumes responsibility for providing triage management and movement of patients from the triage area. When triage is completed, the Unit Leader may be reassigned as needed.

Position Specific Responsibilities

Unit Identifier: "TRIAGE" or "TRIAGE 1, TRIAGE 2, etc."

Obtain situation briefing from Medical Group Supervisor
Don position identification vest
Develop organization sufficient to handle assignment
Inform Medical Group Supervisor of resource needs
Assess situation and appoint staff as needed
Implement triage process
Secure adequate supplies as needed
Coordinate movement of patients from the Triage Area to the appropriate Treatment
Area.
Maintain records of your operations
 Number of victims triaged, by category
Give periodic status reports to Medical Group Supervisor
Maintain security and control of triage area
Coordinate with Treatment Unit Leader for medical care needs in treatment areas
Establish Morgue, if needed
Maintain Unit/Activity Log (ICS Form 214)
Secure operations when advised
Forward reports and records to Medical Group Supervisor

MCI COORDINATING FACILITY

Check List

Description

Serves as coordination point between field responders and hospitals/medical facilities during MCI events. Alerts appropriate hospitals and medical facilities of declaration of MCI event. Maintains communications with the appropriate on-scene ICS staff, i.e. Medical Communications Coordinator, to relay information on the status of available hospital beds to assure proper patient transportation. Assists field personnel in assuring proper patient transportation and destination.

Specific Responsibilities

Unit Identifier: Entity specific identifier (REDCOM, Queen of the Valley, Howard Forest ECC)

Ш	Obtain information from on-scene responders regarding declaration of MCI.
	Alert appropriate hospitals and medical facilities and initiate "MCI Alert" poll via approved
	system, e.g. EMSystem.
	Maintain communications with appropriate incident ICS staff (Medical Communications
	Coordinator).
	Gather information obtained from "MCI Alert" regarding status of available hospital beds
	and resources.
	As requested, relay "MCI Alert" poll results to on-scene Medical Communications
	Coordinator regarding resource availability.
	Assess situation and appoint additional staff as needed to support MCI Coordinating
	Facility functions.
	If requested by on-scene personnel, assist with determination of destinations for
	patients.
	Upon direction from on-scene personnel, advise appropriate hospitals and medical
	facilities of pertinent updates and, when appropriate, termination of MCI event.
	Maintain documentation and records of your operations.

PATIENT DISTRIBUTION

Basic Guidelines & Considerations

- First ambulances to leave the scene should transport to the hospitals closest to the incident.
- If sufficient resources are available, the next round of ambulances to leave the scene should transport to the most appropriate distant hospital and work back towards those that are closest to the incident.
- Air ambulances should transport to the hospitals furthest from the incident unless the needs of a specialty center apply.
- EMSystem is used to query in-house acute care hospital availability for additional (second wave) patients.
- Patient destination is determined based on pre-established "first wave"
 distribution assignment and subsequent updated hospital capacity information.
 Large scale (level 3 or 4) events may include assistance (based on size, type,
 and location of incident) from the EMS Duty Officer, Medical Health Operational
 Area Coordinator, Health Department DOC, or County EOC in determining
 appropriate destinations when utilizing out-of-county hospitals.

MCI Hospital Capacity & Destination Form – SONOMA COUNTY																				
	1 st Wave		MCI Declared:			MCI Declared:		MCI Declared:		MCI Declared:		Poll #1		Tim	Poll #2			nal To		
Hospital	A	Available Sent	е	,	Available Sent	е	,	Available Sent	е		Availabl Sent	е	Comments							
	I	D	M	ı	D	M	I	D	M	I	D	M								
Sonoma Hospitals		_	1			ı					1									
SR Memorial Level 2 TC	2	3																		
(707) 525-5207																				
Sutter Santa Rosa (707) 576-4040	1	2																		
I/ i O t D	4	-																		
Kaiser Santa Rosa (707) 571-4800 No Helipad	1	2																		
Petaluma Valley	1	2																		
(707)778-2676																				
Palm Drive	0	2																		
(707) 829-4370																				
Healdsburg District	0	2																		
(707) 431-6301 No Helipad																				
<u>Sonoma Valley</u> (707) 935-5100	1	2																		
No Helipad																				
Napa Hospitals Queen of the Valley	1	3				l														
Level 3 TC	•	3										·								
(707) 257-4014	4	_																		
<u>St Helena</u> (707) 963-6425	1	2																		
Other Hospitals																				
Marin General	1	2																		
Level 3 TC (No Helipad) (415) 925-7200																				
UC Davis Level 1 TC (adult & ped)	1	-																		
(916) 734-5669																				
John Muir	1	•																		
Level 2 TC (925) 939-5800																				
Oakland Childrens Level 1 Pediatric	1	-																		
(510) 428-3240																				
Ukiah Valley Level 3 TC	1	2																		
(707) 463-7330																				
<u>Kaiser San Rafael</u> (415) 444-2400	1	2																		
No Helipad Novato Community	1	2																		
(415) 209-1350 No Helipad																				
Sutter Solano																				
(707) 554-5210																				
Kaiser Vallejo																				
(707) 651-4910 No Helipad																				
140 Helipau																				

MCI Hospital Capacity & Destination Form – MENDOCINO COUNTY							Υ						
	1	st Wav	re		Poll #1	l		Poll #2 Final Total					
Hospital	MCI Declared:		Time:			Time: Available			Available			Comments	
-		Sent D	М		Sent D	М		Sent D	М		Sent D	М	
Mendocino Hospitals			IVI	•		IVI	•		IVI	•	U	IVI	
Ukiah Valley	1	2											
Level 3 TC (707) 463-7330													
Howard Memorial	1	2											
(707) 456-3051 No Helipad													
Mendocino Coast	1	2											
(707) 961-1234													
Sonoma Hospitals													
SR Memorial	2	3											
Level 2 TC (707) 525-5207													
Sutter Santa Rosa	1	2											
(707) 576-4040													
Kaiser Santa Rosa	1	2											
(707) 571-4800 No Helipad													
Healdsburg District	0	2											
(707) 431-6301 No Helipad													
Palm Drive	0	2											
(707) 829-4370													
Petaluma Valley	1	2											
(707)778-2676													
Lake Hospitals													
Sutter Lakeside													
(707) 262-5050													
St Helena Clearlake													
(707) 995-5890													
Napa Hospitals			1						1				
Queen of the Valley Level 3 TC	1	3											
(707) 257-4014													
St Helena	1	2											
(707) 963-6425													
Other Hospitals													
UC Davis	1	-											
Level 1 TC (adult & ped) (916) 734-5669													
Marin General Level 3 TC (No Helipad)	1	2											
(415) 925-7200													
John Muir Level 2 TC	1												
(925) 939-5800	4												
Oakland Childrens Level 1 Pediatric	1	-											
(510) 428-3240													
													_

MCI Hospital Capacity & Destination Form – NAPA COUNTY 1st Wave Poll #1 Poll #2 Final Total													
Hospital	1 Wave MCI Declared: Available		Tim			Tim	Time:			nal Tot Available		Comments	
Ποοριιαι	1	Sent	М	1	Sent	М		Sent	М	1	Sent	M	Comments
Napa Hospitals	•		141	•		141	•		141	•		141	
Queen of the Valley	1	3											
Level 3 TC (707) 257-4014													
<u>St Helena</u> (707) 963-6425	1	2											
Sonoma Hospitals													
SR Memorial	2	3											
Level 2 TC (707) 525-5207													
<u>Sutter Santa Rosa</u> (707) 576-4040	1	2	·										
Kaiser Santa Rosa	1	2											
(707) 571-4800 No Helipad													
Petaluma Valley (707)778-2676	1	2											
Sonoma Valley (707) 935-5100 No Helipad	1	2											
Lake Hospitals													
Sutter Lakeside													
(707) 262-5050													
St Helena Clearlake (707) 995-5890													
Other Hospitals													
Sutter Solano													
(707) 554-5210													
IZ . L W . H . L .													
<u>Kaiser Vallejo</u> (707) 651-4910													
No Helipad													
UC Davis Level 1 TC (adult & ped)	1	-											
(916) 734-5669 John Muir	1	-											
Level 2 TC (925) 939-5800													
Oakland Childrens	1	-											
Level 1 Pediatric (510) 428-3240													
Marin General	1	2											
Level 3 TC (No Helipad) (415) 925-7200													
Kaiser San Rafael (415) 444-2400 No Helipad	1	2											
Novato Community (415) 209-1350	1	2											
No Helipad Ukiah Valley	1	2											
Level 3 TC													
(707) 463-7330													

MCI Patient Tracking Form											
Date:	Incident:										
	lled. Comm:										
Tag #	Category (I, D, M, X)	Age	Sex	Chief Complaint	Transport Unit	Destination	Time	Notes			
Notes/Commen	ts										

UNIT LOG		1. INCIDENT NAME	2. DATE PREPARED	3. TIME PREPARED		
ICS 214 (SEMS	2003)					
4. ORGANIZATION POSITION		5. LEADER NAME	6. OPERATIONAL PERIOD			
		7. PERSONNEL ROSTER ASSIGNED				
NAME		ICS POSITION	НОМЕ	BASE		
		8. ACTIVITY LOG (CONTINUE ON REVERSE)				
TIME	<u> </u>	MAJOR EVENTS				
	<u> </u>					
	<u> </u>					
	<u> </u>					
	<u> </u>					
	<u> </u>					
	<u> </u>					
	<u> </u>					
	9. PREPAREI	D BY (NAME AND POSITION				

TRANSPORTATION GROUP SUPERVISOR - WORKSHEET

NUMBER OF VICTIMS REPORTED BY TRIAGE PRIORITY										
Immediate	Immediate Delayed Minor Deceased TOTALS									

AMBULANCES ATTACHED										

Medical Group / Branch	
•	CRITICAL ACTIONS CHECKLIST
Medical Communications	These items are provided as reminders and do not replace standard ICS actions related to each position.
Patient Transportation	☐ Ensure MCI Coordinating Facility notified of MCI
Triage Unit Leader	☐ Receive Assignment when on-scene (order additional ambulance resources after receiving assignment and if authorized by the IC or designee)
	 Provide a Report on Conditions to the MCI Coordinating entity (follow-up often)
Treatment Dispatch Manager	☐ Consider requesting Regional EMS MCI Support
Ground Ambulance Coordinator	Unit (EMS 133 dispatched by REDCOM 568-5992)
	Consider requesting local MCI Cache Unit/Trailer
Air Ambulance Coordinator	